# Semileptonic and rare decays at Belle II\*

Daniel Dorner<sup>†</sup> on Behalf of the Belle II collaboration

Institute of High Energy Physics, Austrian Academy of Sciences

Received September 29, 2022

The Belle II collaboration presents their first measurements of the magnitude of the Cabibbo-Kobayashi-Maskawa matrix elements  $|V_{cb}|$  and  $|V_{ub}|$ , as well as their first branching fraction measurement of  $B \to K^* \ell^+ \ell^-$  based on up to 189.3 fb<sup>-1</sup> of data collected at the  $\Upsilon(4S)$  resonance. The magnitude  $|V_{cb}|$  was measured using  $B^0 \to D^{*-} \ell^+ \nu_\ell$  by performing a fit to its w distribution. In particular,  $|V_{ub}|$  was obtained using a fit to the  $q^2$  distribution of  $B^+ \to \pi^0 e^+ \nu_e$  and  $B^0 \to \pi^- e^+ \nu_e$ . Finally, the results of an inclusive  $|V_{cb}|$  fit based on measurements of  $q^2$  moments are presented.

### 1. Introduction

The unitarity of the  $3 \times 3$  Cabibbo-Kobayashi-Maskawa (CKM) matrix [1] can be probed experimentally, e.g. by measuring the matrix element magnitudes  $|V_{cb}|$  and  $|V_{ub}|$ . Semileptonic decays  $B \to X_q \ell \nu$  ( $\ell = e, \mu$ ), where  $X_q$  denotes a hadron with a specific quark flavor q, can be used for precision measurements of these magnitudes. In addition, semileptonic and rare decays can be used to search for new physics such as lepton flavor universality (LFU) violation by measuring branching fraction ratios between lepton families such as  $R(D^{(*)}) = \frac{\mathcal{B}(B \to D^{(*)} \tau \nu_{\tau})}{\mathcal{B}(B \to D^{(*)} \ell \nu_{\ell})}$ , for which the average of existing measurements exhibits a  $3\sigma$  tension with the SM prediction [2].

The magnitudes  $|V_{cb}|$  and  $|V_{ub}|$  can be measured using two different approaches: In exclusive reconstructions a specific final state is reconstructed, e.g.  $B \to D^{(*)}\ell\nu$  or  $B \to \pi\ell\nu$ . In the inclusive method, the sum of all possible final states is reconstructed, e.g.  $B \to X_c\ell\nu$  or  $B \to X_u\ell\nu$ .

The quark currents of semileptonic decays are described using hadronic matrix elements. In exclusive measurements, the hadronic matrix elements are parameterized using form factors [3–5]. Input from non perturbative techniques such as lattice QCD is required to determine the form factor

<sup>\*</sup> Presented at the BEACH 2022 conference.

<sup>†</sup> E-Mail: daniel.dorner@oeaw.ac.at

normalization. In inclusive measurements, one uses the heavy quark expansion (HQE) [6]. While it is expected for both methods to agree with one another, there is a long-standing  $3\sigma$  discrepancy between exclusive and inclusive measurements of  $|V_{cb}|$  and  $|V_{ub}|$  [2].

## 2. SuperKEKB and Belle II

The data used for Belle II measurements is produced at the asymmetric  $e^-e^+$  collider SuperKEKB located in Tsukuba, Japan, having energies of 7 GeV and 4 GeV, respectively. This results in collisions at the  $\Upsilon(4S)$  resonance with a center of mass energy of 10.58 GeV.  $\Upsilon(4S)$  mesons decay almost exclusively to neutral or charged  $B\overline{B}$  pairs. Clean events with well-known initial states are produced due to the collided particles being fundamental. SuperKEKB has a design luminosity of  $6.5 \times 10^{35}$  cm<sup>-2</sup>s<sup>-1</sup> [7] and holds the current luminosity world record of  $\sim 4 \times 10^{34}$  cm<sup>-2</sup>s<sup>-1</sup>. So far SuperKEKB delivered 428 fb<sup>-1</sup> of data and the presented results use a data set of up to 189.3 fb<sup>-1</sup>.

The measuring of the momenta, tracks and energies of the final state particles resulting from the collisions and their identification is done by the Belle II detector. Belle II is a hermetic detector resulting in a high solid angle coverage [7]. Belle II features an muon identification efficiency 88% and an electron identification efficiency of 86% [8]. In addition, the detector has a high photon detection efficiency [9]. This is needed for the reconstruction of neutral particles, e.g.  $\pi^0 \to \gamma \gamma$ .

Due to the previously described features of the experimental setup and event topology, decays can be reconstructed either untagged or tagged using Belle II's full event interpretation [10]. In the untagged approach only the signal-side B meson  $(B_{\text{sig}})$  is reconstructed, while in the tagged approach the  $B_{\text{sig}}$  meson as well as the tag-side B meson  $(B_{\text{tag}})$  are reconstructed.

### 3. Semileptonic decays

3.1. Determination of 
$$|V_{ub}|$$
 from  $B \to \pi e \nu$ 

The magnitude  $|V_{ub}|$  was measured by reconstructing  $B^+ \to \pi^0 e^+ \nu_e$  and  $B^0 \to \pi^- e^+ \nu_e$  decays using the hadronic tagging method. The main challenge of this analysis is its small sample size, due to the low tagging efficiency and CKM suppressed branching fraction.

The signal yield was obtained using a binned likelihood-fit to the missing mass squared  $M_{miss}^2 = (p_{e^+e^-}^* - p_{B_{tag}}^* - p_e^* - p_{\pi}^*)^2$  in three bins of the momentum transfer squared  $q^2 = (p_{e^+e^-}^* - p_{B_{tag}}^* - p_{\pi}^*)^2$ , where  $p^*$  are four vectors in the center of mass frame.

These yields are unfolded and used to determine  $|V_{ub}|$  using its relation to the differential branching fraction  $\frac{d\mathcal{B}(B\to\pi e\nu)}{dq^2}\propto |V_{ub}|^2 f_+^2(q^2)$ . The value of  $|V_{ub}|$  was obtained by performing a combined  $\chi^2$ -fit to  $\frac{d\mathcal{B}}{dq^2}$  using the BCL parameterization [5] and LQCD constraints [11]. The resulting fit, shown in fig. 1, yielded  $|V_{ub}| = (3.88 \pm 0.45) \times 10^{-3}$ . The uncertainty includes both statistical and systematic contributions. Simultaneously, the branching fractions over all bins of  $q^2$  of the individual channels were measured to be  $\mathcal{B}(B^0 \to \pi^- e^+ \nu_e) = (1.43 \pm 0.27_{stat} \pm 0.07_{sys}) \times 10^{-4}$  and  $\mathcal{B}(B^+ \to \pi^0 e^+ \nu_e) = (8.33 \pm 1.67_{stat} \pm 0.55_{sys}) \times 10^{-5}$  [12].

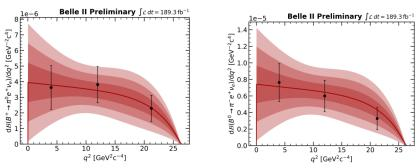


Fig. 1: The combined  $\chi^2$ -fit projection of  $\frac{d\mathcal{B}}{dq^2}$  for  $B^+ \to \pi^0 e^+ \nu_e$  (left) and  $B^0 \to \pi^- e^+ \nu_e$  (right) [12].

# 3.2. Determination of $|V_{cb}|$ from $B \to D^* \ell \nu$

The decay  $B^0 \to D^{*-}\ell^+\nu_\ell$  was reconstructed with the subsequent decays  $D^{*-} \to \bar{D}^0\pi_S^-$  and  $\bar{D}^0 \to K^+\pi^-$  after having reconstructed a hadronic tag-side. Here,  $\pi_S$  denotes the slow pion with a momentum below 300 MeV. The magnitude  $|V_{cb}|$  can be extracted from  $B^0 \to D^{*-}\ell^+\nu_\ell$  by using the relation  $\frac{d\Gamma(\mathcal{B}(B\to D^*\ell\nu_\ell))}{dw} \propto \eta_{EW}^2 F^2(w) |V_{cb}|^2$ , where w is the hadronic recoil  $w = \frac{P_B \cdot P_{D^*}}{m_B m_D} = \frac{m_B^2 + m_{D^*} - q^2}{2m_B m_{D^*}}$  and  $\eta_{EW}$  an electroweak correction factor. Thehe product  $\eta_{EW} F(1) |V_{cb}|$  was measured using the CLN parameterization [3], where the form factor F(w) is parameterized using  $\rho^2$ ,  $R_1(1)$  and  $R_2(1)$ . The parameter  $\rho^2$  was determined by the fit, while external inputs [2] were used for  $R_1(1)$  and  $R_2(1)$ .

The result of a  $\chi^2$ -fit to the differential decay rate  $\frac{d\Gamma}{dw}$  in ten bins of the unfolded w distribution and the result of the  $\chi^2$  function in the plane of  $\eta_{EW}F(1)|V_{cb}|$  and  $\rho^2$  are shown in fig. 2. This analysis measured  $\eta_{EW}F(1)|V_{cb}|=(34.6\pm2.5)\times10^{-3}$  and  $\rho^2=0.94\pm0.21$  yielding  $|V_{cb}|=(37.9\pm2.7)\times10^{-3}$  by using the external inputs  $\eta_{EW}=1.0066$  [13] and  $F(1)=0.906\pm0.004_{stat}\pm0.0012_{sys}$  [13]. At the same time, the analysis

obtained the branching fraction  $\mathcal{B}(B \to D^* \ell \nu) = (5.27 \pm 0.22_{stat} \pm 0.38_{sys})\%$  over the entire w spectrum, with the uncertainty being systematically dominated by the  $\pi_S$  reconstruction efficiency.

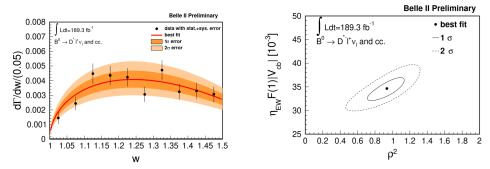


Fig. 2: The  $\chi^2$ -fit projection to  $\frac{d\Gamma}{dw}$  (left) and the resulting  $\chi^2$  function in the plane of  $\eta_{EW}F(1)|V_{cb}|$  and  $\rho^2$  (right).

# 3.3. Determination of $|V_{cb}|$ from $B \to X_c \ell \nu$

By describing the decay width using the operator product expansion (OPE)  $|V_{cb}|$  can be determined from an inclusive analysis. In the established approach [14] the moments of the lepton energy and the hadronic mass are used to determine the parameters of the expansion up to the order of n = 3. However, the number of parameters rises quickly at higher orders, which complicates their determination and leads to a precision loss.

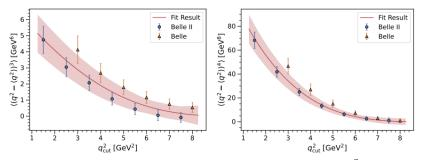


Fig. 3: Fit-projection to the spectra of the third and fourth  $q^2$  moments [15].

This analysis measured the  $q^2$  moments used in a novel approach [16], where the proliferation of parameters is avoided by exploiting the reparameterization invariance. This invariance does not apply to all observables, but holds for  $q^2$  moments. By determining the  $q^2$  moments one can go up to the order of n=4. The moments are determined using the relation

 $\langle q^{2n} \rangle = \frac{\sum_i w_i(q^2) q_{i,calib}^{2n}}{\sum_i w_i(q^2)} \cdot \mathcal{C}_{calib} \cdot \mathcal{C}_{gen}$ . An event-wise signal probability  $w(q^2)$  can be calculated using a background normalisation determined by a fit to  $M_X$ . The reconstructed  $(q^{2n})_{reco}$  needs to be calibrated to account for resolution and detector effects leading to  $(q^{2n})_{calib}$  and in addition, a correction to  $\mathcal{C}_{calib}$  is applied to take calibration biases into consideration. To correct for selection effects  $\mathcal{C}_{gen}$  is applied.

for selection effects  $C_{gen}$  is applied. The moments  $\langle q^{2n} \rangle$  are important input constraints for global fits for inclusive  $|V_{cb}|$ . Such a fit was performed independently by F. Bernlochner et al. [15], which combined measurements using Belle II data [17] and Belle data [18]. Together with the input of the semileptonic branching fraction  $\mathcal{B}(B \to X_c \ell \nu_\ell) = (10.63 \pm 0.19)\%$  this method resulted in  $|V_{cb}| = (41.69 \pm 0.63) \times 10^{-3}$ . The fit-projection to the third and fourth measured  $q^2$  moments for the combined fit is shown in fig. 3.

## 4. Rare decays

## 4.1. Determination of the $B \to K^*\ell\ell$ branching fraction

Quark flavor transitions  $b \to s$  are forbidden at the tree level in the SM, therefore  $B \to K^{(*)}\ell\ell$  decays can be used to probe for new physics effects, which affect the branching ratios. Recent measurements of the ratio  $R(K^{(*)}) = \frac{\mathcal{B}(B \to K^{(*)}\mu^+\mu^-)}{\mathcal{B}(B \to K^{(*)}e^+e^-)}$  show tensions with the SM prediction [19–21].

At Belle II the branching fraction of  $B \to K^*\ell\ell$  was measured by reconstructing the subsequent decays  $K^* \to K^+\pi^-, K^+\pi^0, K_s^0\pi^+$  using an untagged approach and excluding the  $J/\psi$  and  $\psi(2S)$  resonances [22].

A 2-dimensional likelihood-fit to the beam constrained mass  $M_{bc} = \sqrt{s/4 - p_B^{*2}}$  and the energy deviation of the reconstructed B meson from half the beam energy in the center of mass frame  $\Delta E = E_B^* - \sqrt{s}/2$  is used to extract the signal yield (fig. 4).

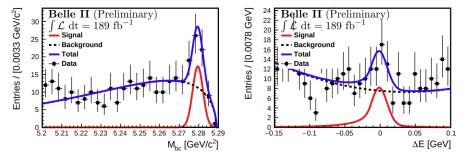


Fig. 4: Post-fit distributions of  $M_{bc}$  (left) and  $\Delta E$  (right) for  $B \to K^*\ell\ell$  [22].

The following branching fractions were measured:  $\mathcal{B}(B \to K^* \mu \mu) =$ 

 $(1.28 \pm 0.29^{+0.08}_{-0.07}) \times 10^{-6}$ ,  $\mathcal{B}(B \to K^*ee) = (1.04 \pm 0.48^{+0.09}_{-0.09}) \times 10^{-6}$ , and  $\mathcal{B}(B \to K^*\ell\ell) = (1.22 \pm 0.28^{+0.08}_{-0.07}) \times 10^{-6}$ . The first uncertainty being statistical and the second systematical [22].

### 5. Conclusion

A value of  $|V_{cb}| = (37.9 \pm 2.7) \times 10^{-3}$  was obtained from  $B^0 \to D^{*-}\ell^+\nu_\ell$  decays in tagged Belle II events. By combining  $B^+ \to \pi^0 e^+\nu_e$  and  $B^0 \to \pi^- e^+\nu_e$  decays  $|V_{ub}|$  was measured to be  $(3.88 \pm 0.45) \times 10^{-3}$ . The  $|V_{cb}|$  and  $|V_{ub}|$  measurements include both the statistical and systematic uncertainties. An inclusive  $|V_{cb}|$  fit by F. Bernlochner et al. [15] to combined  $q^2$  moments measurements of  $B \to X_c \ell \nu$  from Belle and Belle II yielded  $|V_{cb}| = (41.69 \pm 0.63) \times 10^{-3}$ . In addition, the branching fraction of the rare decay  $B \to K^* \ell \ell$  was measured for the first time at Belle II. This analysis yielded a branching fraction of  $\mathcal{B}(B \to K^*\ell\ell) = (1.22 \pm 0.28^{+0.08}_{-0.07}) \times 10^{-6}$ , where the first and second uncertainties are statistical and systematic, respectively.

### REFERENCES

- [1] M. Kobayashi and T. Maskawa, Prog. Theor. Phys., 49, 652, 1973.
- [2] Y. Amhis et al., Eur. Phys. J. C, 81, 3, 2021.
- [3] I. Caprini et al., Nucl. Phys. B, **530**, 1-2, 153, 1998.
- [4] C. G. Boyd et al., Phys. Rev. Lett., 74, 23, 4603, 1995.
- 5] I. Caprini *et al.*, Phys. Rev. D, **79**, 1, 013008, 2009.
- [6] A. J. Bevan et al., Eur. Phys. J. C, 74, 3026, 2014.
- [7] T. Abe et al., 2010. arXiv: **1011.0352**.
- [8] Belle II Collaboration, 2022. https://docs.belle2.org/record/ 2895.
- [9] H. Svidras et al., 2021. https://docs.belle2.org/record/2604/.
- [10] F. Abudinén et al., Comput. Softw. Big Sci., 3, 1, 2019.
- [11] A. Bailey et al., Phys. Rev. D, **92**, 1, 014024, 2015.
- [12] Belle II Collaboration, 2022. arXiv: **2206.08102**.
- [13] A. Bailey et al., Phys. Rev. D, 89, 11, 114504, 2014.
- [14] A. Alberti et al., Phys. Rev. Lett., 114, 6, 061802, 2015.
- [15] F. Bernlochner *et al.*, 2022. arXiv: **2205.10274**.
- [16] M. Fael et al., JHEP, 2019, 2, 177, 2019.
- [17] Belle II Collaboration, 2022. arXiv: **2205.06372**.
- [18] Belle Collaboration, Phys. Rev. D, **104**, 2, 112011, 2021.
- [19] LHCb Collaboration, JHEP, **2018**, 1, 093, 2018.
- [20] LHCb Collaboration, 2021. arXiv: **2103.11769**.
- [21] LHCb Collaboration, Phys. Rev. Lett., 128, 19, 191802, 2022.
- [22] Belle II Collaboration, 2022. arXiv: **2206.05946**.