

$\begin{array}{c} {\bf Reconstruction \ of \ decays}\\ D^+_s \rightarrow \phi[K^+K^-]\pi^+, K^0_s[\pi^+\pi^-]K^+, \overline{K}^{*0}[K^-\pi^+]K^+ \ {\rm using \ proc11 \ data} \end{array}$

Aman Sangal* and Alan Schwartz †

University of Cincinnati, Cincinnati, Ohio 45221

Abstract

This document contains the D_s^+ mass plots reconstructed in the decays to following final states, $D_s^+ \rightarrow \phi[K^+K^-]\pi^+, K_S^0[\pi^+\pi^-]K^+, \overline{K}^{*0}[K^-\pi^+]K^+$. The plots were obtained using the data collected by Belle II during 2019 corresponding to integrated luminosity of 8.8 fb⁻¹. For detailed description of the analysis see: BELLE2-NOTE-PH-2020-049

^{*}Electronic address: sangalan@mail.uc.edu

[†]Electronic address: alan.j.schwartz@mail.uc.edu

Contents

1. Plots for Approval:

1 1. PLOTS FOR APPROVAL:

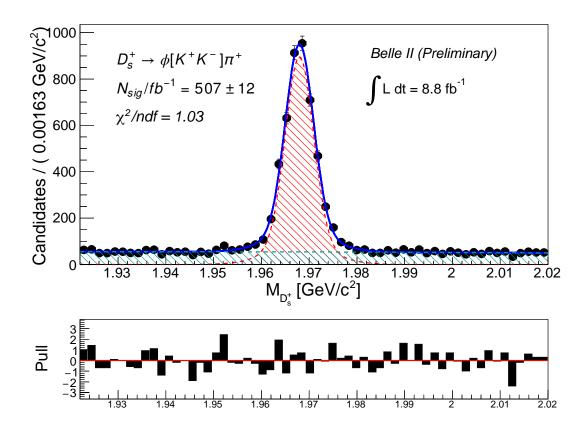


FIG. 1: $M_{D_s^+}$ fit in the decay mode $D_s^+ \rightarrow \phi[K^+K^-]\pi^+$. For above plot we have used the data collected by Belle II during 2019 (proc11, exp7,8,10). The data corresponds to an integrated luminosity of 8.8 fb⁻¹. We performed an unbinned extended maximum likelihood fit. Sum of two symmetric gaussian are used for signal fit and a 2nd order chebychev polynomial is used for background fit. From the fit we get $N_{sig}/fb^{-1} = 507 \pm 12$.

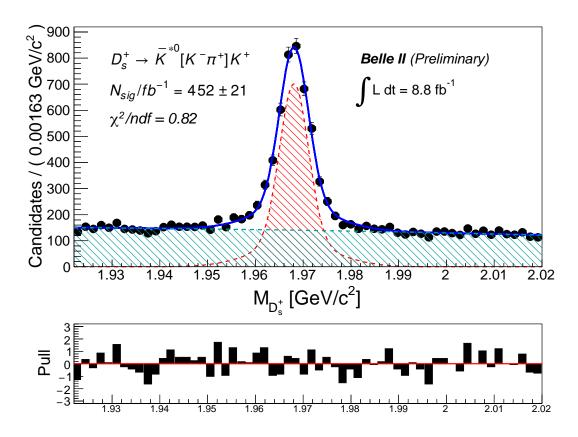


FIG. 2: $M_{D_s^+}$ fit in the decay mode $D_s^+ \to \overline{K}^{*0}[K^-\pi^+]K^+$. For above plot we have used the data collected by Belle II during 2019 (proc11, exp7,8,10). The data corresponds to an integrated luminosity of 8.8 fb⁻¹. We performed an unbinned extended maximum likelihood fit. Sum of two symmetric gaussian are used for signal fit and a 2nd order chebychev polynomial is used for background fit. From the fit we get $N_{sig}/fb^{-1} = 452 \pm 21$.

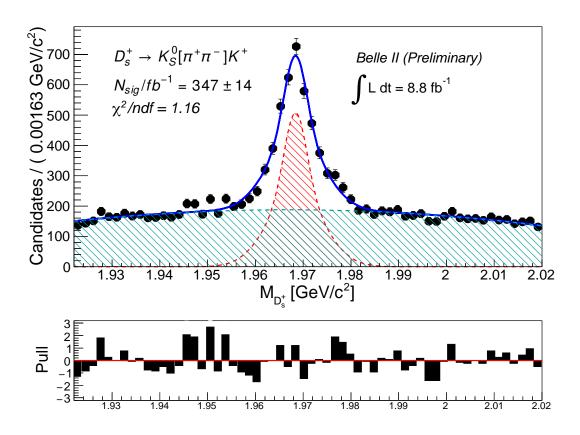


FIG. 3: $M_{D_s^+}$ fit in the decay mode $D_s^+ \to K_S^0[\pi^+\pi^-]K^+$. For above plot we have used the data collected by Belle II during 2019 (proc11, exp7,8,10). The data corresponds to an integrated luminosity of 8.8 fb⁻¹. We performed an unbinned extended maximum likelihood fit. Sum of two symmetric gaussian are used for signal fit and a 2nd order chebychev polynomial is used for background fit. From the fit we get $N_{sig}/fb^{-1} = 347 \pm 14$.