

L1 trigger efficiencies for $e^+e^- \rightarrow \tau^+\tau^-$ events

The Belle II Collaboration

Abstract

The Level 1 trigger efficiency has been studied in τ -pair events. The $ee \rightarrow \tau\tau \rightarrow 1\times 3$ prong and 1×1 prong decay signatures are considered. These measurements were performed using the e^+e^- collision data recorded during the 2019a, 2019b and 2019c data taking periods. This document contains the approved plots and captions.

In this note we present the measurement of the Level 1 (L1) trigger efficiency for $e^+e^- \rightarrow \tau^+\tau^-$ events in 2019 data (periods 2019a, 2019b and 2019c). This data sample corresponds to a total integrated luminosity of 8.8 fb⁻¹.

The cross section for the process $e^+e^- \rightarrow \tau^+\tau^-$ is of the same order as the production of *B* meson pairs at the $\Upsilon(4S)$ resonance energy. In addition, τ lepton decays result in a wide variety of low multiplicity signatures involving tracks $(e^{\pm}, \mu^{\pm} \text{ or } \pi^{\pm})$ and ECL clusters $(e^{\pm}, \mu^{\pm}, \pi^{\pm} \text{ or } \pi^{0})$. Considering this, τ -pair events provide a good test bed for the performance of both the CDC and ECL triggers.

Three τ -pair decay modes are considered:

- SM 1×1 both τ leptons undergo Standard Model (SM) decay into one charged particle (1-prong). This can occur via the leptonic decay mode $(\tau^{\pm} \to \ell^{\pm} \nu_{\ell} \bar{\nu_{\tau}}, \ell = e, \mu)$ or hadronic mode with one charged pion $(\tau^{\pm} \to \pi^{\pm} \nu_{\tau} + n\pi^{0})$.
- $SM \ 1 \times 3$ one τ lepton undergoes SM 1-prong decay while the other undergoes SM decay into three charged pions (3-prong). The latter occurs through the hadronic decay mode with three charged pions ($\tau^{\pm} \rightarrow 3\pi^{\pm}\nu_{\tau} + n\pi^{0}$).
- $LFV \ 1 \times 3$ one τ lepton decays undergoes SM 1-prong decay while the other undergoes Lepton Flavour Violating (LFV) decay into three muons. This targets one of the golden channels for LFV searches in τ decays at *Belle II* ($\tau \rightarrow 3\mu$). The strategy is to select SM 1×3 prong events that mimic the kinematics of the LFV process.

Six channels are considered according to whether the tracks are identified as electrons, muons or charged pions. For 1×1 prong decay we consider the $e\mu$, $\mu\pi$ and $\mu\mu$ channels. For 1×3 prong decay we have the $e - 3\pi$, $\mu - 3\pi$ and $\pi - 3\pi$ channels.

The following triggers have been studied:

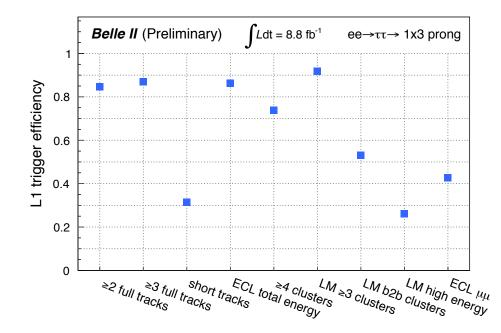
- CDC full tracks ffo and fff.
- CDC short tracks fso, sso, ffs, fss and sss.
- *ECL* hie, c4 and eclmumu.
- $ECL \ low \ multiplicity \ -lml0, \ lml1, \ lml2, \ lml4, \ lml6, \ lml7, \ lml8, \ lml9, \ lml10 \ and \ lml12.$

We define the efficiency of an individual CDC trigger as:

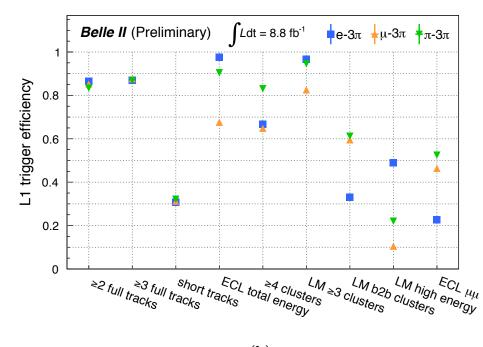
$$\epsilon = \frac{\text{(hie or c4 or eclmumu or lmlX) and CDC trigger}}{\text{hie or c4 or eclmumu or lmlX}},$$
(1)

and for an individual ECL trigger:

$$\epsilon = \frac{\text{(fff or ffo) and ECL trigger}}{\text{fff or ffo}},\tag{2}$$

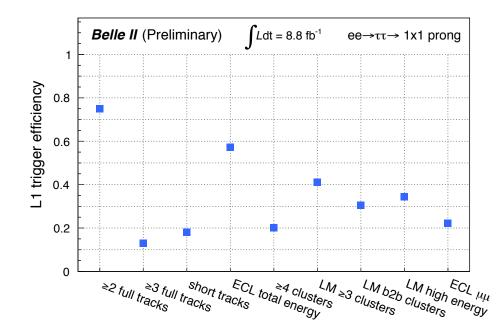




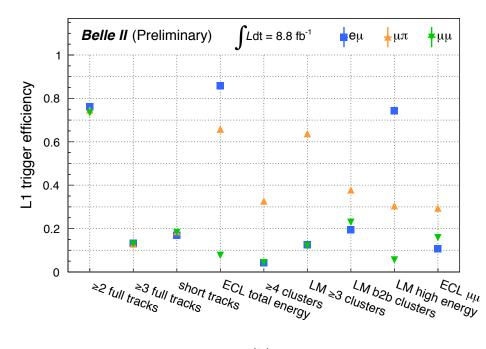


(b)

FIG. 1: The overall L1 trigger efficiencies for SM $ee \rightarrow \tau\tau \rightarrow 1\times3$ prong events in the (a) combined and (b) individual channels. The data comes from the 2019a, 2019b and 2019c periods. The following trigger combinations are considered: ≥ 2 full tracks (*ffo*), ≥ 3 full tracks (*fff*), short tracks (*fso* or *sso* or *ffs* or *fss* or *sss*), ECL total energy (*hie*), ≥ 4 clusters (*c4*), low multiplicity ≥ 3 clusters (*lml0* or *lml12*), low multiplicity back-to-back clusters (*lml8* or *lml9* or *lml10*), low multiplicity high energy cluster (*lml1* or *lml2* or *lml4* or *lml6* or *lml7*) and ECL $\mu\mu$ (*eclmumu*). Statistical uncertainties are shown, although they are too small to be visible.

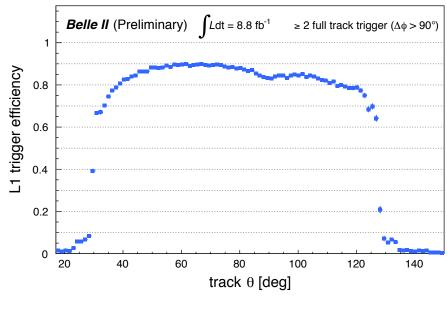






(b)

FIG. 2: The overall L1 trigger efficiencies for SM $ee \rightarrow \tau\tau \rightarrow 1 \times 1$ prong events in the (a) combined and (b) individual channels. The data comes from the 2019a, 2019b and 2019c periods. The following trigger combinations are considered: ≥ 2 full tracks (*ffo*), ≥ 3 full tracks (*fff*), short tracks (*fso* or *sso* or *ffs* or *fss* or *sss*), ECL total energy (*hie*), ≥ 4 clusters (*c4*), low multiplicity ≥ 3 clusters (*lml0* or *lml12*), low multiplicity back-to-back clusters (*lml8* or *lml9* or *lml10*), low multiplicity high energy cluster (*lml1* or *lml2* or *lml4* or *lml6* or *lml7*) and ECL $\mu\mu$ (*eclmumu*). Statistical uncertainties are shown, although they are too small to be visible.



(a)

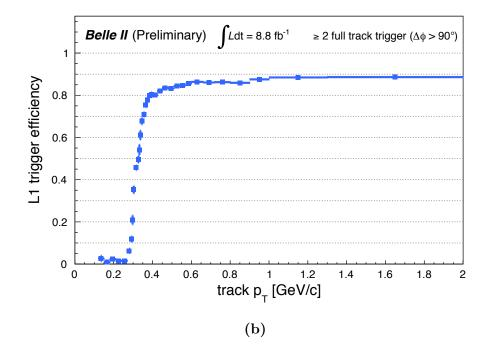
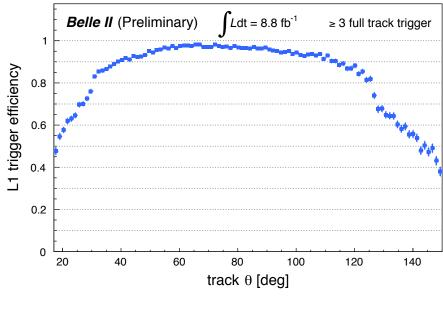


FIG. 3: The efficiency of the *ffo* trigger for SM $ee \rightarrow \tau\tau \rightarrow 1 \times 1$ prong events. This trigger requires at least two full tracks, a track pair with $\Delta \phi > 90^{\circ}$ and an ECL Bhabha veto at L1. The efficiency is shown as a function of the (a) θ and (b) p_T of the track with minimum p_T . The data sample was collected during the 2019a, 2019b and 2019c periods. Statistical uncertainties are shown.





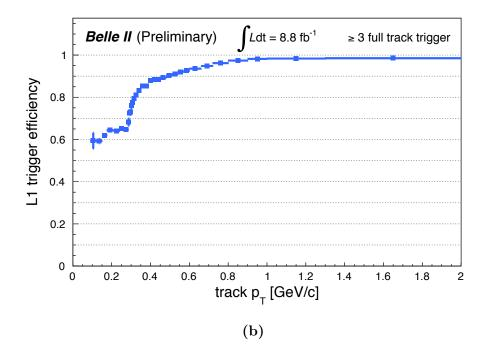
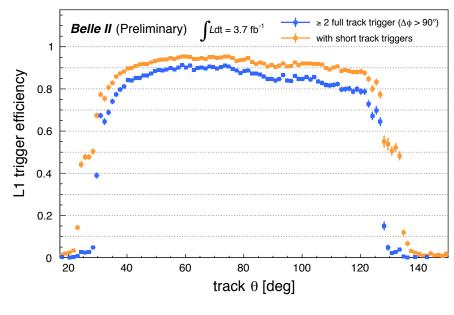


FIG. 4: The efficiency of the *fff* trigger for SM $ee \rightarrow \tau\tau \rightarrow 1 \times 3$ prong events. This trigger requires at least three full tracks at L1. The efficiency is shown as a function of the (a) θ and (b) p_T of the track with minimum p_T . The data sample was collected during the 2019a, 2019b and 2019c periods. Statistical uncertainties are shown.





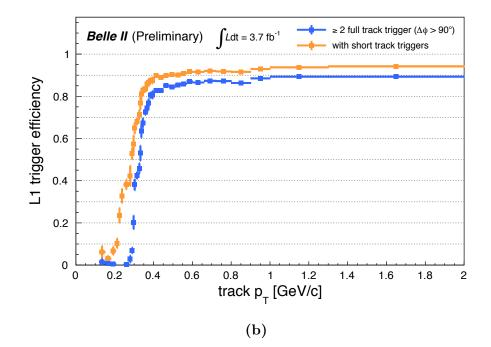
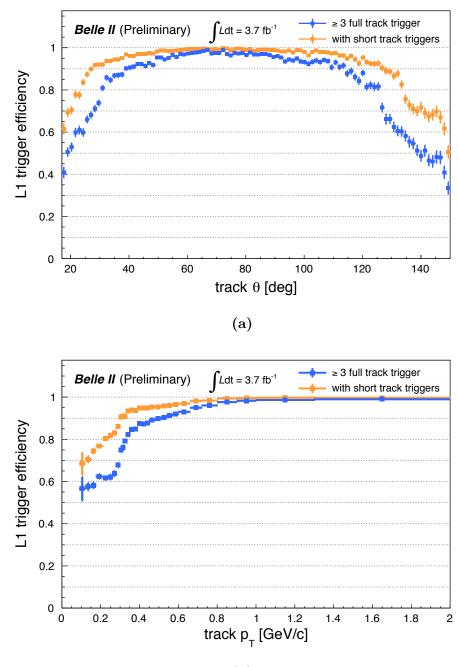
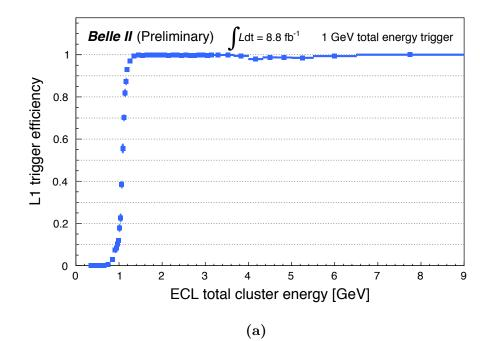


FIG. 5: The gain in efficiency when using the *ffo* trigger in conjunction with short track triggers (*ffo* or *fso* or *sso*) for SM $ee \rightarrow \tau\tau \rightarrow 1\times 1$ prong events. The efficiency is shown as a function of the (a) θ and (b) p_T of the track with minimum p_T . The data sample was collected during the 2019c period. Statistical uncertainties are shown.



(b)

FIG. 6: The gain in efficiency when using the *fff* trigger in conjunction with short track triggers (*fff* or *ffs* or *fss* or *sss*) for SM $ee \rightarrow \tau\tau \rightarrow 1\times 3$ prong events. The efficiency is shown as a function of the (a) θ and (b) p_T of the track with minimum p_T . The data sample was collected during the 2019c period. Statistical uncertainties are shown.



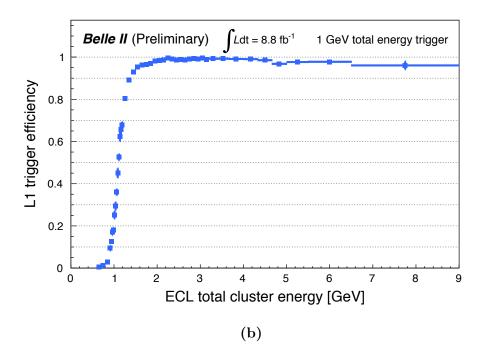


FIG. 7: The efficiency of the *hie* trigger as a function of the ECL total cluster energy for (a) SM $ee \rightarrow \tau \tau \rightarrow 1 \times 1$ prong and (b) 1×3 prong events. This trigger has a 1 GeV total energy threshold and Bhabha veto requirement at L1. The data sample was collected during the 2019a, 2019b and 2019c periods. Statistical uncertainties are shown.

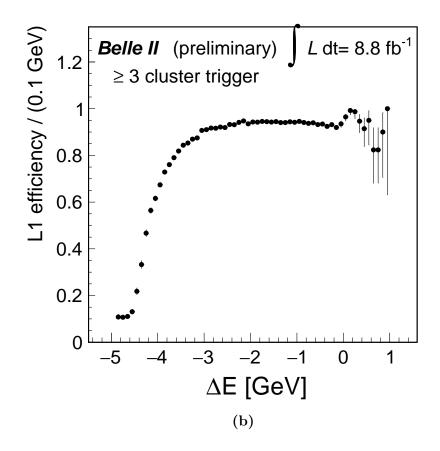


FIG. 8: The efficiency of the low multiplicity ≥ 3 cluster triggers (*lml0* or *lml12*) for τ LFV-like events as a function of the signal-side ΔE . SM 1×3 prong events are considered that mimic the kinematics of the $\tau \rightarrow 3\mu$ LFV process. The data sample was collected during the 2019a, 2019b and 2019c periods. Statistical uncertainties are shown.

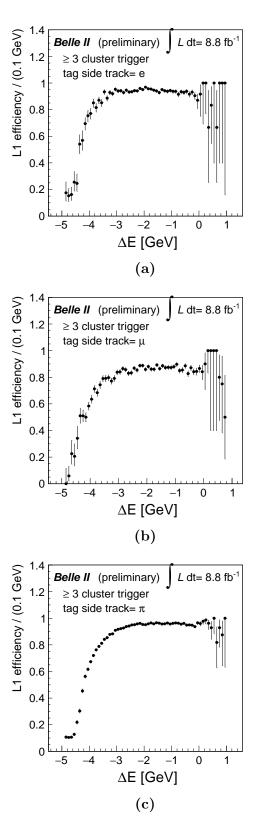


FIG. 9: The efficiency of the low multiplicity ≥ 3 cluster triggers (*lml0* or *lml12*) for τ LFV-like events as a function of the signal-side ΔE . SM 1×3 prong events are considered that mimic the kinematics of the $\tau \rightarrow 3\mu$ LFV process. The tag-side track is identified as an (a) electron, (b) muon or (c) charged pion. The data sample was collected during the 2019a, 2019b and 2019c periods. Statistical uncertainties are shown.