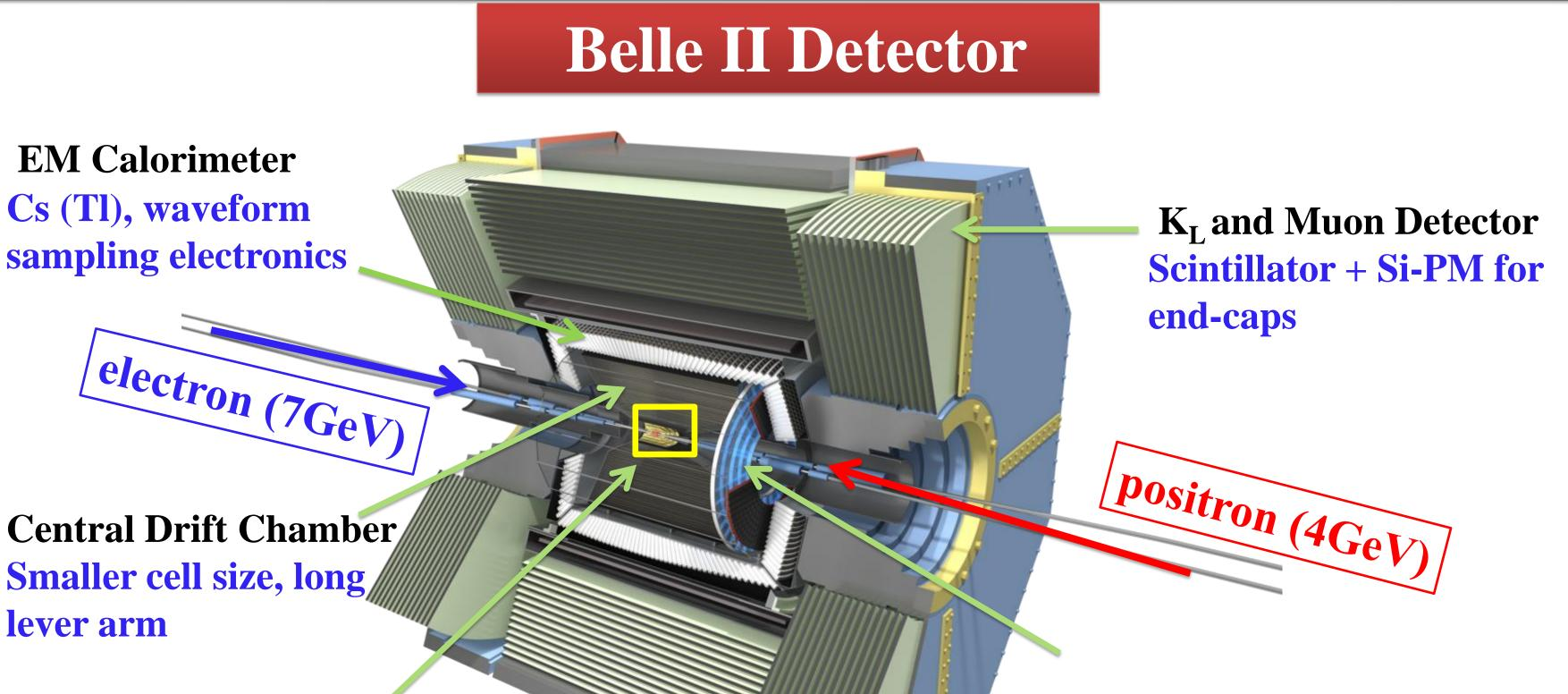


# **Performance Studies of Belle II SVD Kavita Lalwani for the Belle II SVD Collaboration Department of Physics, Malaviya National Institute of Technology Jaipur, INDIA** $\equiv$ SVD




## Introduction

- Design luminosity of SuperKEKB: 8×10<sup>35</sup> cm<sup>-2</sup>s<sup>-1</sup> that would enable Belle II to collect 50  $ab^{-1}$  of data, 50 times more than its predecessor (Belle).
- Leads to harsh background environment in the Belle II.
  - To validate the performance of the SVD, a systematic study is needed in the offline reconstruction software.
- The excellent performance of the Belle II SVD will provide the measurements of CP asymmetry in the B-meson system

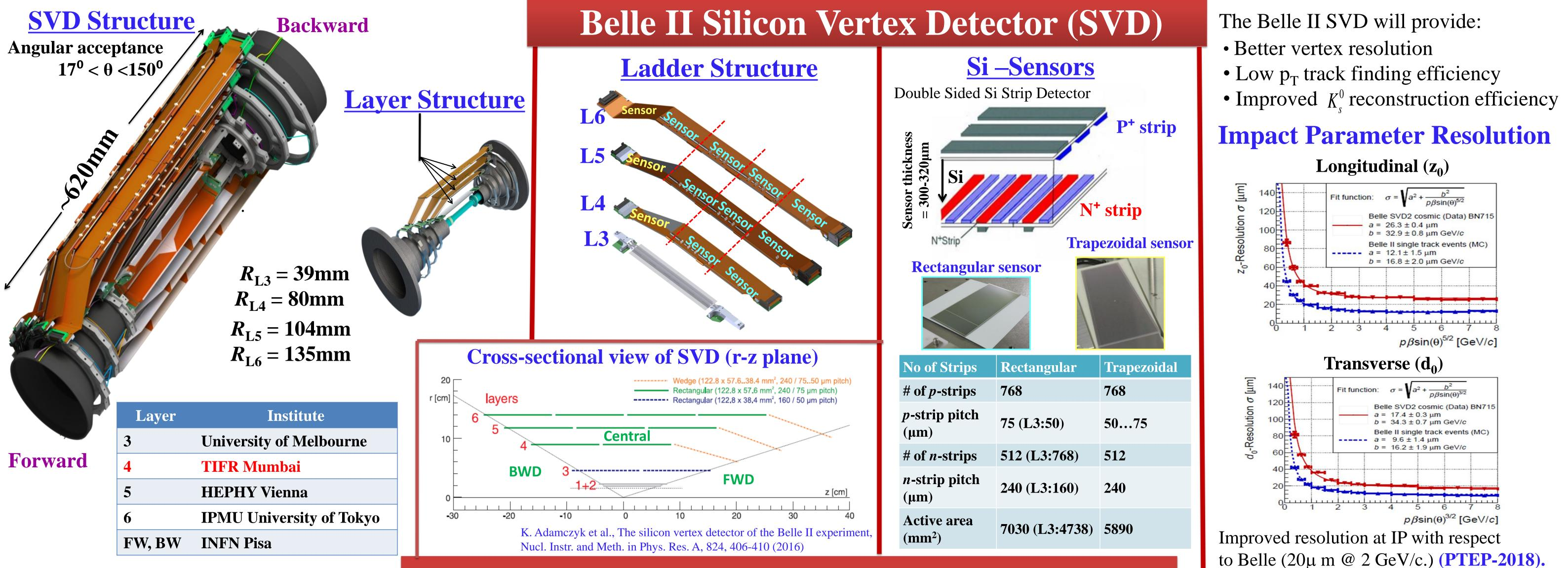


with higher precision.

## **Vertex Detector (VXD)**



To achieve the physics goals, reconstruction of tracks with a high efficiency and a good resolution is needed.

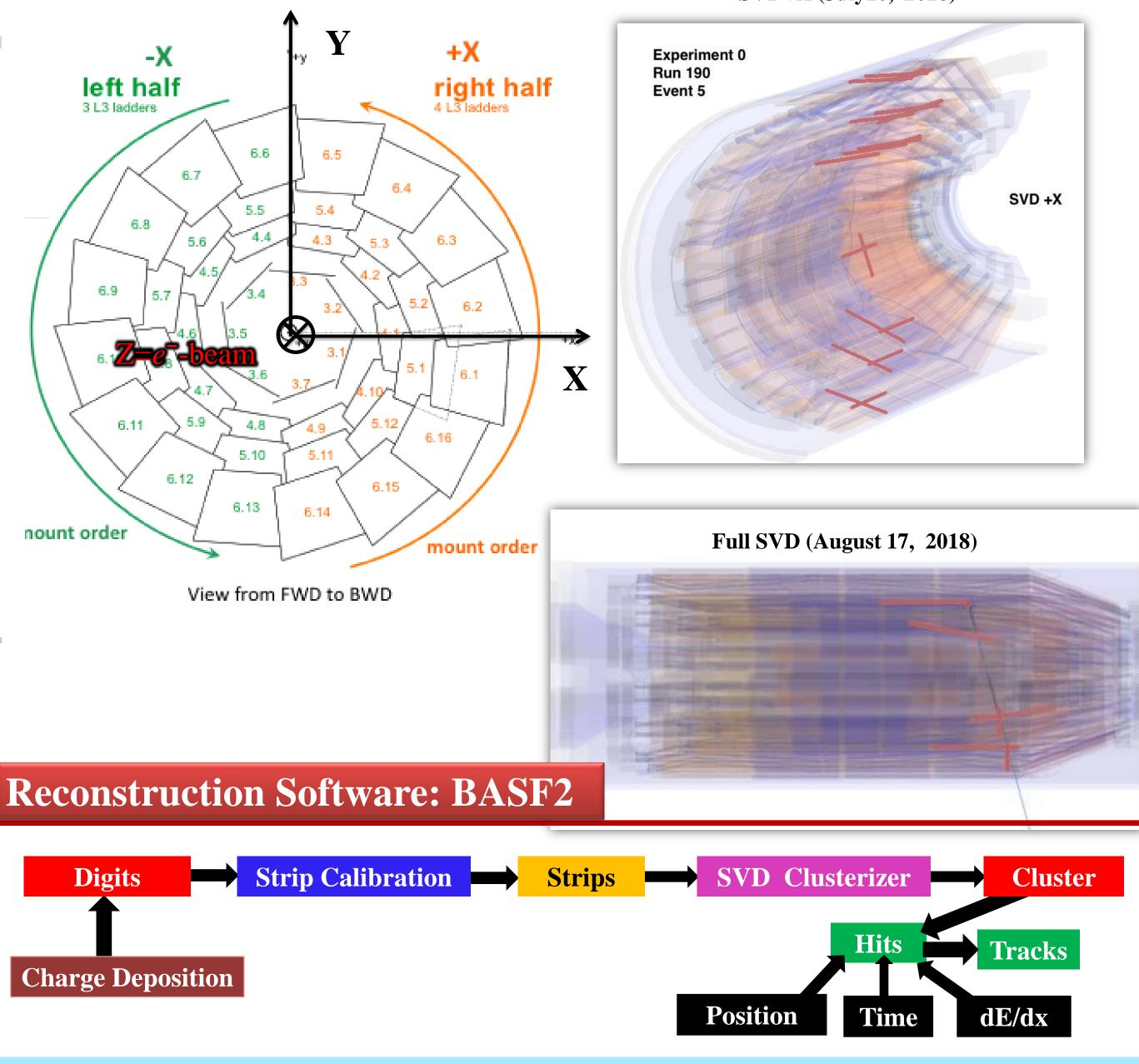


# **Results: Commissioning Data Analysis**

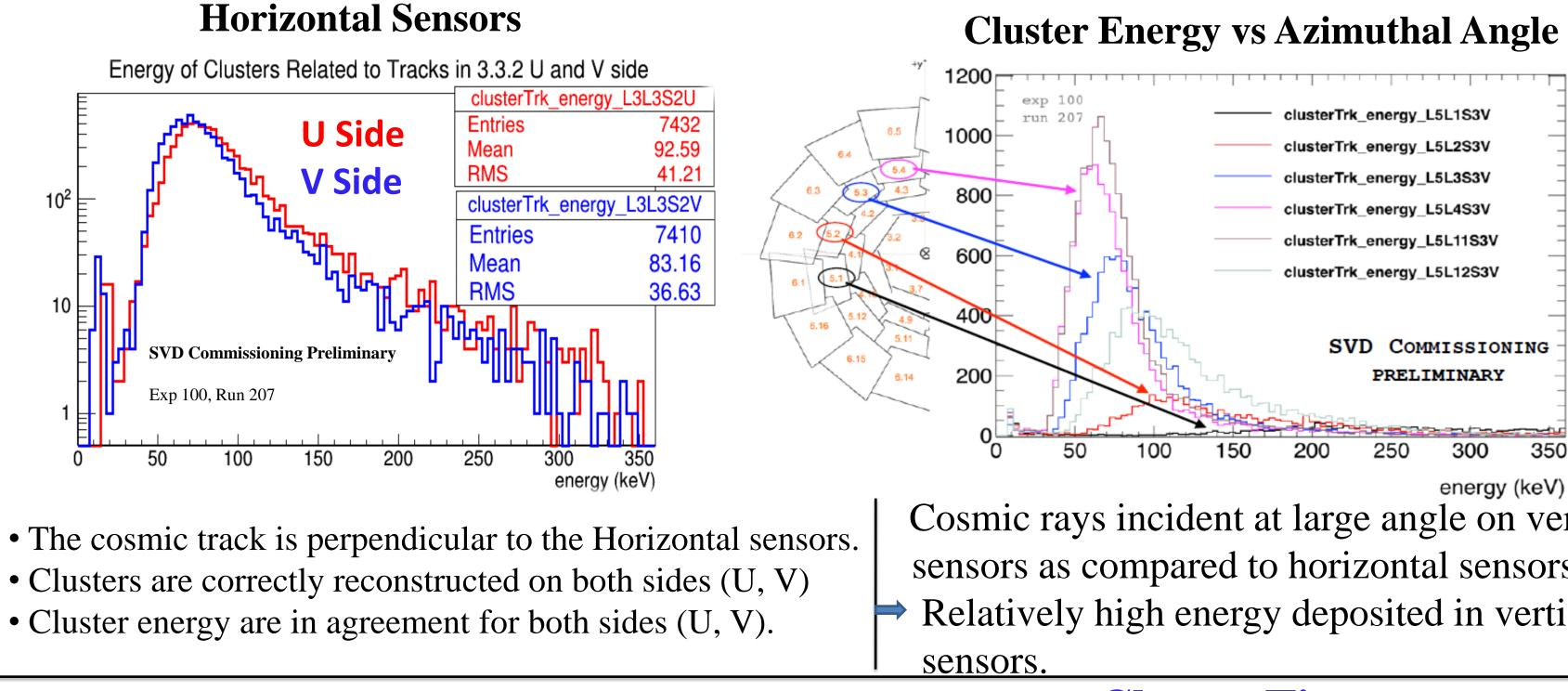
## **Commissioning of the SVD**

- The two SVD half shells have been assembled in KEK, Japan.
- Testing of SVD half shells with cosmic rays is carried out from July to Sep., 2018.
- Total 30×10<sup>6</sup> cosmic events have been collected.
- Performance studies of the SVD using offline reconstruction software are in progress.

### **Complete SVD +X/-X half shells**



### **First cosmic event** SVD+X (July10, 2018)



### **Cluster Signal to Noise Ratio** 2200 SVD COMMISSIONING 2000 1800E PRELIMINARY

+y^	1200 <sub>[</sub>	<del>.</del>						· · ·	
-	-	exp 100 run 207 <b>/</b>	1		clusterTr	k_energy_l	L5L1S3V	-	
6.5	1000	-	1		clusterTr	k_energy_l	L5L2S3V	-	
4.3	800	<sup>[*]</sup>	l		clusterTr	k_energy_l	L5L3S3V		
7 33		Ē	4		clusterTr	k_energy_l	L5L4S3V		
<sup>3.2</sup>	600				clusterTr	k_energy_l	L5L11S3V	_	
3.1			י <mark>יו</mark> ן		clusterTr	k_energy_l	L5L12S3V	-	
4.9	400	< ↓ Ґ	rtin_					_	
5.11					S	/D Сом	MISSION	ING	
								_	
6.14	200	- 77				PRELI	MINARY		
6.14	200					PRELI	MINARY	-	
6.14	200 0 0	50	100	150	200	PRELI 250	MINARY	350	
6.14	o	50	100	150	200				
	0 0					250	300 energy	(keV)	cal
C	osmi	ic rays	sincid	lent a	t larg	250 ge ang	300 energy gle on	<sup>(keV)</sup> verti	cal
C se	osmi ensor	ic rays rs as co	s incid ompa	lent a red to	t larg hori	250 ge ang zonta	300 energy gle or al sen	<sup>(keV)</sup> Verti SOrs.	
C se	osmi ensor	ic rays	s incid ompa	lent a red to	t larg hori	250 ge ang zonta	300 energy gle or al sen	<sup>(keV)</sup> Verti SOrs.	

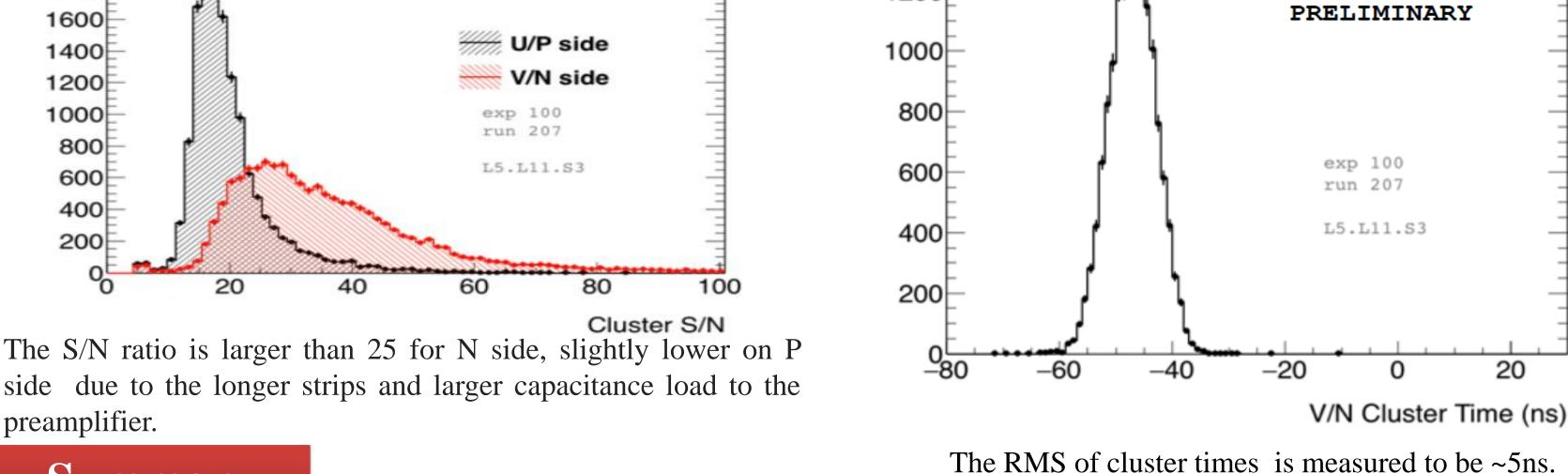
**Cluster Energy Distributions** 

## **Cluster Time**

20

n

1400		- · ·			
EV Side	"ĥų		SVD	COMMISS	IONING



### Summary

1600

1400

1200

1000

800

600E

400

200

preamplifier.

- The two SVD half shells have been assemblled at KEK and run smoothly during the commissioning period from July 2018 to Sep. 2018.
- Performance of SVD is evaluated with cosmic runs for each side/sensor.
- Cosmic rays are incident at very large angle on vertical sensors as compared to the horizontal sensors. • Cosmic rays deposits higher energy in vertical sensors as compared to the horizontal sensors. • It is demonstrated that the N side of the SVD sensor performs better than P side
- The RMS of signal hit time corresponding to a bunch crossing is found to be in the order of 5 ns (expected).

Vertex-2018, Chennai, INDIA, October 21 to 26, 2018